

Tetrahedron 55 (1999) 2317-2326

**TETRAHEDRON** 

# A New Approach to the Synthesis of 2-Aminoimidazo[1,2-*a*]pyridine Derivatives Through Microwave-Assisted *N*-Alkylation of 2-Halopyridines

Juan A. Vega,<sup>a</sup> Juan J. Vaquero,<sup>a</sup> Julio Alvarez-Builla,<sup>a</sup>\* Jesús Ezquerra<sup>b</sup> and Chafiq Hamdouchi<sup>b</sup>\*

<sup>a</sup>Departamento de Química Orgánica, Universidad de Alcalá, 28871-Alcalá de Henares, Madrid. Spain. <sup>b</sup>Centro de Investigación Lilly, S. A. Avda. de la Industria, 30, 28108-Alcobendas, Madrid, Spain.

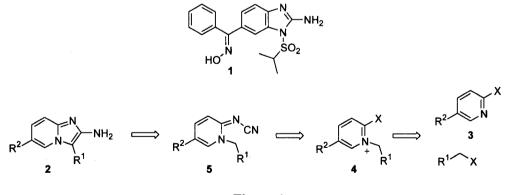
Received 14 August 1998; revised 8 December 1998; accepted 23 December 1998

#### Abstract

A microwave (focused waves) assisted *N*-alkylation of 2-halopyridines provides a convenient entry to 2amino-imidazo[1,2-*a*]pyridine derivatives after reaction of the alkylated substrates with cyanamide under basic conditions. @ 1999 Elsevier Science Ltd. All rights reserved.

Keywords : Focused microwave ; Alkylation ; 2-Halopyridines ; Imidazo[1,2-a]pyridines

Enviroxime (1) is a potent antirhinoviral agent [1-3] though its poor oral bioavailability and undesirable side effects precludes its use as an effective drug for the treatment of the common cold. The analogous imidazo[1,2-a]pyridine derivatives 2 emerged as alternative candidates which may greatly improve the pharmacological profile.



**Figure 1** 

The most common approach for the synthesis of imidazo[1,2-a] pyridines is based on the condensation of 2-aminopyridines with carbonyl compounds [4,5]. Despite numerous

0040-4020/99/\$ - see front matter © 1999 Elsevier Science Ltd. All rights reserved. *PII:* S0040-4020(99)00012-5 applications, however, this method has a limited value in the construction of analogues such as **2**, with an amino moiety, and suffers from the lengthy sequences. Approaches based on the use of imidazoles as starting material to construct the imidazopyridine nucleus have also been described [6,7], but none of them allowed the introduction of an amino group at the 2position. Hence a convenient approach to synthesis to these compounds is highly desirable because of the potential value in structure-activity studies.

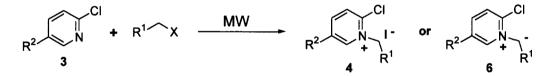
We designed and executed an expeditious approach to derivatives 2 (Figure 1) based on the alkylation of 2-halopyridines followed by nucleophilic halide displacement on pyridinium salts 4 with cyanamide and subsequent cyclization under basic conditions.

Although our initial studies demonstrated this approach to be successful, we faced the drawbacks associated with the alkylation of 2-chloropyridine 3. The greatest concern we had was the poor nucleophilic character of the pyridine nitrogen atom. In all the cases that we have studied, a high temperature and reaction time ranging from hours to days were required, leading to low and erratic conversions. In order to allay this problem we decided to investigate the reaction under microwave (MW) irradiation [8-13]. Our effort to prove the viability of this new approach, that was applied successfully for accessing to 2-aminoimidazo[1,2-a]pyridine derivatives 2, is the main subject of this report.

The reaction of 2-chloropyridine and 5-benzoyl-2-chloropyridine 3 ( $R^2=H$ , PhCO) with diverse chloromethyl alkylating reagents was investigated under conventional heating and microwave-assisted reactions conditions.

Our initial screening experiments revealed that the microwave N-alkylation reaction in the presence of sodium iodide using a domestic microwave oven [14-19] either in sealed or open vessels did not proceed satisfactorily [20-23]. However, when the reactions were conducted inside a monomode microwave reactor with focused waves [24-30], achieving a much more homogenous energy distribution, the reaction proceeded in good yields (Table).

Power of microwave, temperature, solvent and dilution were also variables included in the optimization. The best results of conversion were accomplished when the reaction was performed at 210 W. Regarding the solvent and dilution, we found that the yield increased considerably on increasing the concentration of 2-chloropyridine in acetonitrile.



#### Scheme 1

The optimum yields were achieved when the mixture of 2-chloropyridine and the chloromethyl alkylating reagent were irradiated at 168-170 °C without solvent. Interestingly, in some cases (entries 3, 4, 9 and 10) the isolated product was not the expected pyridinium salt, instead the reaction progressed to the corresponding heterobetaines **6a-d** which were isolated in good to excellent yields. The scope and limitation of the procedure is shown in the Table. In all the reported cases, the use of microwave-assisted reactions conditions

resulted in a significant improvement of the yield of the alkylation and a reduction in the reaction time.

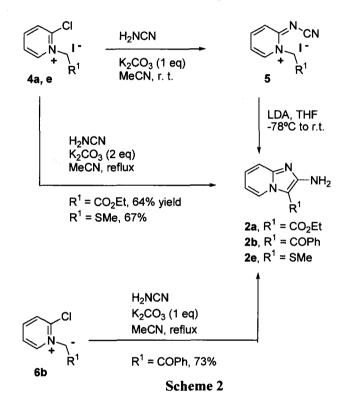
Entry	2-Halopyridine	Alkylating reagent	Product		Yield (%)	
			(4	(4 or 6)	MW [time, min]	Thermal [time, h]
1		EtO	<b>4</b> a		80 [40]	46[23]
2		NC^CI	4b		56 [40]	10[50]
3		Me Me Me Ci	6a		77 [35] e) <sub>3</sub>	48[60]
4		Ph CI	6b	Ci N Ph	91 [40]	35[20]
5		PhS <sup>CI</sup>	4c	Ci N+ SPh	60 [35]	35[100]
6	ci-{	∫>s^cı	<b>4</b> d		48 [40]	37[58]
7		MeS <sup>CI</sup>	40	CI N+ SMe	75 [40]	46[40]
8		PhO₂S <sup>^</sup> Cl	4f	CI N→SO₂Ph	0 [40]	0[70]
9 Pł		Phyci	Ph. 6c		58 [40]	20[70]
10		Me Ci	Ph 6d		55 [40] e	17[70]

Table. Microwave-assisted alkylation of 2-chloropyridines

It should also be noted that the use of MW was especially crucial for the synthesis of compounds **4b**, **6c** and **6d** (entries 2, 9 and 10) which under conventional heating were formed with yields lower than 20%.

To prove that the reaction process is not limited to a small scale (see Experimental section) we performed the preparation of compounds 4a and 6b by varying the amount of reactants from 70 to 500 mg. The only significant change that was introduced in this process was the use of a larger reactor (33 cm<sup>3</sup>). Neither the time of the process nor the yield of the reaction were affected under these conditions.

In the course of our investigations we have also noticed some limitations in the attempt to alkylate 2-chloropyridine with chloromethyl phenyl sulfone (Table, entry 8). The reaction failed under both conventional and microwave heating.



In a preliminary examination, two representative examples of pyridinium derivatives (4a and 4e) as well as 6b, as representative of the heterobetainic compounds, were selected and treated with cyanamide in the presence of 1 equivalent of  $K_2CO_3$  to give the cyano derivatives 5 in good yields. Subsequent treatment with LDA gave the desired 2-aminoimidazo[1,2-a]-pyridine derivatives 2. We then found that compounds 4a, 4c and 6b could also be converted in a one-pot procedure into their corresponding 2-aminoimidazo[1,2-a]pyridines 2a, 2b and 2e by simply using 2 equivalents of  $K_2CO_3$  and heating the reaction in refluxing acetonitrile. It should also be noted that the benzoyl at the 6-position was not tolerated in this process of conversion. Thus, attempts to convert the ylides 6c or 6d into their corresponding aminoimidazo[1,2-a]pyridines failed.

In summary, we have developed a new approach to the synthesis of substituted 2aminoimidazo[1,2-a]pyridines. The key steps include the use of microwave focused irradiation that allowed us to overcome the difficulties of the alkylation of 2-chloro-pyridines and the one-step procedure for the generation of 2-aminoimidazo moiety from the corresponding 2-chloropyridinium salts (or ylides).

### **Experimental**

Melting points were determined on Buchi SMP-20 apparatus and are uncorrected. <sup>1</sup>H-NMR and <sup>13</sup>C-NMR spectra were recorded on Varian Unity 200 and Varian Unity 300 spectrometers and were referenced to TMS. IR spectra were obtained on a Perkin-Elmer 1310 spectrophotometer. Microanalyses were performed on a Heraeus CHN Rapid analyzer. MS were obtained on a Hewlett-Packard 5988 A spectrometer. All reagents were obtained from commercial sources and were used without purification. Flash chromatography was carried out on silica gel (400-630 mesh) and solvents were dried before using. The *N*-alkylation of 2halopyridines was performed in a monomode microwave reactor (12 cm<sup>3</sup> capacity) fitted with a stirring system and an IR temperature detector (Synthewave 402 from Prolabo).

## Synthesis of 1-Alkyl-2-chloropyridinium Salts 4. General Procedures

Method A: A mixture of the 2-chloropyridine derivative 3 (3 mL, 32 mmol), the alkylating reagent (0.25 mmol) and NaI (0.042 g, 0.28 mmol) was irradiated in the focused microwave reactor at 210 W for 35-40 min. After irradiation for 4 min the reaction mixture was raised to 165-170 °C and this temperature was maintained throughout the irradiation time. The reaction mixture was treated with EtOH (3 mL), filtered and the filtrate evaporated under reduced pressure. The oily residue was washed with Et<sub>2</sub>O (3 x 3 mL) and the solid obtained was subjected to a short pad of silica gel using EtOAc as eluent to eliminate the remaining 2-chloropyridine derivative and EtOH to isolate the corresponding salt, which was purified by recrystallization from the appropriate solvent.

To prove that the reaction process is not limited to a small scale, we performed the preparation of compounds **4a** and **6b** on a 500 mg scale. The only significant change that was introduced in this process was the use of a larger reactor. Neither the time of the process nor the yield of the reaction were affected under these conditions.

*Method B*: The same amounts of reactants indicated in method A were heated at 165-170 °C for 20-100 h. The resulting pyridinium salts were isolated as indicated in the method described above.

2-Chloro-1-(ethoxycarbonylmethyl)pyridinium iodide (4a). Following the method A (40 min irradiation time) from the reaction of 2-chloropyridine (3 mL), ethyl bromoacetate (0.042 g,

0.25 mmol) and NaI (0.042 g, 0.28 mmol), 70 mg (80%) of **4a** were obtained. Method B afforded, after 23 h reaction time, 38 mg (46%). Mp 193-195 °C (brown powder, acetone). IR (KBr) 3416, 3001, 1739, 1605, 1432, 1217, 1190, 1018 cm<sup>-1</sup>;<sup>1</sup>H-NMR (300 MHz, DMSO-d<sub>6</sub>)  $\delta$  9.20 (d, 1H, J=6.2 Hz); 8.66 (d, 1H, J=8.0 Hz); 8.29-8.21 (m, 1H); 8.18-8.14 (m, 1H); 5.74 (s, 2H); 4.27 (q, 2H, J=7.0 Hz); 1.24 (t, 3H, J=7.0 Hz) ppm. Calcd for C<sub>9</sub>H<sub>11</sub>ClINO<sub>2</sub>: C, 33.00; H, 3.39; N, 4.28. Found : C, 33.35; H, 3.46; N, 4.06.

2-Chloro-1-(cyanomethyl)pyridinium Iodide (4b). Using chloroacetonitrile (0.018 g, 0.25 mmol) as alkylating reagent, method A (40 min irradiation time) afforded 41 mg (56%) of 4b and 7 mg (10%) were obtained following method B after heating for 50 h. Mp > 200 °C (dec.) (yellow powder, acetone). IR (KBr) 3807, 3417, 2219, 1657, 1619, 1425, 1151, 995 cm<sup>-1</sup>; <sup>1</sup>H-NMR (200 MHz, DMSO-d<sub>6</sub>)  $\delta$  7.74 (d, 1H, J=5.8 Hz); 7.52-7.47 (m, 1H); 6.46 (d, 1H, J=9.4 Hz); 6.29-6.26 (m, 1H); 4.97 (s, 2H) ppm. Calcd for C<sub>7</sub>H<sub>6</sub>ClIN<sub>2</sub>: C, 29.97; H, 2.16; N, 9.99. Found C, 30.15; H, 2.36; N, 10.06.

2-Chloro-1-(3,3-dimethyl-2-oxobutyl)pyridinium Ylide (6a). Using 2-chloropinacolone as alkylating reagent (0.034 g, 0.25 mmol) method A (35 min irradiation time) afforded 40 mg (77%) of the ylide 6a and 25 mg (48%) were obtained following method B after heating for 60 h. Mp 88-89 °C (yellow powder, EtOAc). IR (KBr) 3417, 3115, 1640, 1497, 1190 cm<sup>-1</sup>; <sup>1</sup>H-NMR (300 MHz, DMSO-d<sub>6</sub>)  $\delta$  10.04 (d, 1H, J=6.2 Hz); 9.40 (s, 1H); 8.45 (m, 1H); 8.10 (d, 1H, 8.8 Hz); 7.91-7.86 (m, 1H); 1.48 (s, 9H) ppm. Calcd for C<sub>11</sub>H<sub>14</sub>ClNO: C, 62.41; H, 6.67; N, 6.62. Found C, 62.35; H, 6.46; N, 6.54.

2-Chloro-1-(2-phenyl-2-oxoethyl)pyridinium Ylide (6b). Using phenacyl bromide as alkylating reagent (0.05 g, 0.25 mmol), 51 mg (91%) of the ylide 6b were obtained following method A (40 min irradiation time) and 19 mg (35%) following method B after heating for 20 h. Mp 98-100 °C (brown powder, acetone). IR (KBr) 3552, 3414, 1630, 1614, 1442, 1182, 932 cm<sup>-1</sup>; <sup>1</sup>H-NMR (200 MHz, DMSO-d<sub>6</sub>)  $\delta$  9.40 (s, 1H); 9.25 (d, 1H, J=6.3 Hz); 8.50 (d, 2H, J=4 Hz); 8.07-7.90 (m, 3H); 7.70-7.61 (m, 3H) ppm. Calcd for C<sub>13</sub>H<sub>10</sub>ClNO : C, 67.40; H, 4.35; N, 6.05. Found C, 67.00; H, 4.21; N, 6.34.

2-Chloro-1-(phenylsulphanylmethyl)pyridinium Iodide (4c). Using chloromethyl phenyl sulfide (0.037 g, 0.25 mmol) as alkylating reagent, method A (35 min irradiation time) afforded 52 mg (60%) of 4c (brown oil) and 31 mg (35%) were obtained following method B after heating for 100 h. IR (CHBr<sub>3</sub>) 3452, 1660, 1436, 1142 cm<sup>-1</sup>; <sup>1</sup>H-NMR (200 MHz, DMSO-d<sub>6</sub>)  $\delta$  8.90 (d, 1H, J=5.7 Hz); 8.61-8.55 (m, 1H); 8.13-8.07 (m, 2H); 7.50-7.20 (m,

5H); 6.12 (s, 2H) ppm. Calcd for  $C_{12}H_{11}CIINS$  : C, 39.64; H, 3.05; N, 3.85. Found C, 40.00; H, 3.14; N, 3.96.

2-Chloro-1-(4-chlorophenylsulphanylmethyl)pyridinium Iodide (4d). Using chloromethyl 4chlorophenyl sulfide (0.045 g, 0.25 mmol) as alkylating reagent, method A (40 min irradiation time) afforded 79 mg (48%) of 4d (brown oil) and 61 mg (37%) were obtained following method B after heating for 58 h. IR (CHBr<sub>3</sub>) 3416, 1570, 1476, 1123 cm<sup>-1</sup>; <sup>1</sup>H-NMR (200 MHz DMSO-d<sub>6</sub>)  $\delta$  9.10 (d, 2H, J=6.7 Hz); 8.23 (d, 2H, J=6.8 Hz); 7.60-7.30 (m, 4H); 6.19 (s, 2H) ppm. Calcd for C<sub>12</sub>H<sub>10</sub>Cl<sub>2</sub>INS: C, 36.21; H, 2.53; N, 3.52; Found C, 36.05; H, 2.24; N, 3.33.

2-Chloro-1-(methylsulphanylmethyl)pyridinium Iodide (4e). Using chloromethyl methyl sulfide (0.024 g, 0.25 mmol) as alkylating reagent, method A (40 min irradiation time) afforded 60 mg (75%) of 4e and 35 mg (46%) were obtained following method B after heating for 40 h. Mp > 200 °C (dec.) (brown powder, EtOAc) IR (KBr) 3051, 2970, 1594, 1431, 1297, 1142, 1111 cm<sup>-1</sup>; <sup>1</sup>H-NMR (300 MHz, DMSO-d<sub>6</sub>)  $\delta$  9.28 (d, 1H, J=6.6 Hz); 8.67 (d, 1H, J=8.0 Hz); 8.26-8.19 (m, 1H); 8.12-8.07 (m, 1H); 5.87 (s, 2H); 2.21 (s, 3H) ppm. Calcd for C<sub>7</sub>H<sub>9</sub>CIINS : C, 27.88; H, 3.01; N, 4.64. Found C, 27.92; H, 3.23; N, 4.78.

5-Benzoyl-2-chloro-1-(2-phenyl-2-oxoethyl)pyridinium Ylide (6c). Using phenacyl bromide (0.034 g, 0.25 mmol), 5-benzoyl-2-chloropyridine (6.9 g, 31.8 mmol) and NaI (0,042 g, 0.28 mmol), method A (40 min irradiation time) afforded 48 mg (58%) of the ylide 6c and 17 mg (20%) were obtained following method B after heating for 70 h. Mp 149-152 °C (brown powder, EtOAc). IR (KBr) 3440, 2344, 1680, 1721, 1630, 1446, 1036, 979 cm<sup>-1</sup>; <sup>1</sup>H-NMR (200 MHz, DMSO-d<sub>6</sub>)  $\delta$  9.65 (s, 1H); 9.35 (s, 1H); 8.8 (d, 1H, J=8.5Hz); 8.65 (d, 1H, J=8.5Hz); 8.16-8.05 (m, 2H); 8.00-7.9 (m, 2H); 7.85-7.55 (m, 6H) ppm. Calcd for C<sub>20</sub>H<sub>14</sub>CINO<sub>2</sub> : C, 71.54; H, 4.20; N, 4.17. Found C, 71.92; H, 4.23; N, 4.38.

5-Benzoyl-2-chloro-1-(2-oxopropyl)pyridinium Ylide (6d). Using chloroacetone (0.023 g, 0.25 mmol), 5-benzoyl-2-chloropyridine (6.9 g, 31.8 mmol) and NaI (0,042 g, 0.28 mmol) method A (40 min irradiation time) afforded 38 mg (55%) of the ylide 6d and 12 mg (17%) were obtained following method B after heating for 70 h. Mp 63-65 °C (white powder, EtOAc). IR (KBr) 3449, 3117, 1727, 1669, 1317, 1027 cm<sup>-1</sup>; <sup>1</sup>H-NMR (200 MHz, DMSO-d<sub>6</sub>)  $\delta$  9.54 (s, 1H); 8.7-8.6 (m, 1H); 8.6-8.5 (m, 1H); 7.89 (d, 2H, J=6.83 Hz); 7.8-7.7 (m, 1H); 7.66 (d, 2H, J=6.83); 7.6-7.5 (m, 1H); 2.70 (s, 3H) ppm. Calcd for C<sub>15</sub>H<sub>12</sub>ClNO<sub>2</sub> : C, 65.82; H, 4.42; N, 5.20. Found C, 65.93; H, 4.35; N, 5.16.

# Synthesis of 2-Ylidencyanamidopyridine Derivatives (5). General Procedure.

To a solution of the salt 4 or the ylide 6 (1 mmol) and cyanamide (0.046 g, 1.1 mmol) in dry MeCN (5 mL),  $K_2CO_3$  (0.16 g, 1.15 mmol) was added and the mixture was stirred at room temperature for 4 h (5d) or 16 h (5a, 5g). The inorganic salts were separated by filtration and washed with MeCN (3 x 3mL). The filtrate and washes were evaporated under reduced pressure to give a residue which if solid was recrystallized from EtOAc or if oil purified by column chromatography (hexane/EtOAc 1:1).

*1-(2-Ethoxy-2-oxoethyl)-1-H-pyridin-2-ylidencyanamide* (5a). Yield: 134 mg (64%). Mp 104-105 °C (white needles, acetone). IR (KBr) 3443, 2998, 2170, 1747, 1643, 1560, 1243, 1017 cm<sup>-1</sup>; <sup>1</sup>H-NMR (300 MHz DMSO-d<sub>6</sub>)  $\delta$  7.96 (d, 1H, J=6.6 Hz); 7.78 (ddd, 1H, J=1.4 Hz, J= 7.0, J=9.0 Hz); 7.13 (d, 1H, J=9.0 Hz); 6.73 (ddd, 1H, J=1.4 Hz, J=6.6 Hz, J=7.0); 4.9 (s, 2H); 4.16 (q, 2H, J=7.3 Hz); 1.19 (t, 3H, J=7.3 Hz) ppm. Calcd for C<sub>10</sub>H<sub>11</sub>N<sub>3</sub>O<sub>2</sub>: C, 58.53; H, 5.40; N, 20.48. Found C, 58.43; H, 5.39; N, 20.59.

*1-(2-Phenyl-2-oxoethyl)-1-H-pyridin-2-ylidencyanamide* (5d). Yield: 170 mg (73%). Mp.180 °C (dec) (white needles, EtOAc) IR (KBr) 3443, 3248, 2156, 1695, 1647, 1560, 1521, 1393, 1000 cm<sup>-1</sup>; <sup>1</sup>H-NMR (300 MHz, DMSO-d<sub>6</sub>)  $\delta$  8.04 (d, 2H, J=7.0 Hz); 7.94 (dd, 1H, J=1.45 Hz, J=6.6 Hz); 7.84-7.78 (m, 1H); 7.76-7.70 (m, 1H); 7.59 (dd, 2H, J=7.0 Hz, J=8.0 Hz); 7.16 (d, 1H, J=8.8 Hz); 6.78 (ddd, 1H, J=1.45 Hz, J=6.6 Hz, J=7.0 Hz); 5.75 (s, 2H) ppm; Calcd for C<sub>14</sub>H<sub>11</sub>N<sub>3</sub>O: C, 70.87; H, 4.67; N, 17.71. Found C, 70.77; H, 4.92; N, 17.46. MS (CI) *m/z* 238 (M+1).

*1-(Methylsulphanylmethyl)-1-H-pyridin-2-ylidencyanamide* (5g). Yield: 75 mg (50%). Mp 115-116 °C. (white powder, EtOH). IR (KBr) 3082, 2160, 1637, 1514, 1450, 1384, 1151 cm<sup>-1</sup>. <sup>1</sup>H-NMR (300 MHz, CDCl<sub>3</sub>)  $\delta$  7.61 (d, 1H, J=6.6 Hz); 7.49 (dd, 1H, J=6.6 Hz, J=9.15 Hz); 7.32 (d, 1H, J=9.15 Hz); 6.54 (dd, 1H, J=6.6 Hz, J=9.15 Hz); 5.16 (s, 2H); 2.23 (s, 3H). Calcd for C<sub>8</sub>H<sub>9</sub>N<sub>3</sub>S : C, 53.61; H, 5.06; N, 23.44. Found C, 53.75; H, 4.98; N, 23.33. MS (CI) *m/z* 179 (M+1).

# Synthesis of 2-Aminoimidazo[1,2-a]pyridine Derivatives (2)

*Method A:* A mixture of 4 (1 mmol), cyanamide (1.1 mol) and  $K_2CO_3$  (0.3 g, 2.2 mmol) in MeCN (14 mL) or 6 (1 mmol), cyanamide (1.1 mmol) and  $K_2CO_3$  (0.15 g, 1.1 mmol) was refluxed for 13-20 h. The inorganic salts were separated by filtration, washed with MeCN (3 x 3mL) and the filtrate and washes evaporated under reduced pressure. The residue was subjected to column chromatography using acetone/EtOAc (1:1) as eluent to give 2.

*Method B*: To a solution of 5 (1 mmol) in dry THF (20 mL at -78 °C), LDA (1.1 equiv.) was added. The mixture was allowed to warm to room temperature, stirred for 6-24 h and then quenched with  $NH_4Cl$  (10 mL). The resulting mixture was extracted with EtOAc (3 x 15mL), and the organic layers dried and evaporated. The residue was chromatographed as indicated in method A.

2-Amino-3-ethoxycarbonylimidazo[1,2-a]pyridine (2a). Following method A, the reaction of 4a (0.33 g, 1 mmol) was refluxed for 13 h to give 0,13 g (64%) of 2a. Method B, afforded 2a in a 70% yield (stirring was maintained at room temperature for 24 h). Mp 131-132 °C (EtOAc, yellow powder). IR (KBr) 3445, 3270, 3128, 2925, 1667, 1480, 1323, 1220, 1088, 845 cm<sup>-1</sup>. <sup>1</sup>H-NMR (300 MHz CDCl<sub>3</sub>)  $\delta$  9.20 (bs, 1H); 7.33-7.31 (m, 2H); 6.90-6.80 (m, 1H); 5.20 (s, 2H); 4.42 (q, 2H, J=6.9 Hz); 1.43 (t, 3H, J=6.9 Hz) ppm. Calcd for C<sub>10</sub>H<sub>11</sub>N<sub>3</sub>O<sub>2</sub>: C, 58.53; H, 5.40; N, 20.48; Found C, 58.23; H, 5.39; N, 20.56.

2-Amino-3-benzoylimidazo[1,2-a]pyridine (2b). Following method A, the reactionn of 6b (0.23 g ,1 mmol) was refluxed for 16 h to give 0.17 g (73%) of 2b. Method B afforded 2b in a 65% yield (the mixture was stirred at room temperature for 20 h). Mp 196-200 °C (yellow powder, EtOAc). IR (KBr) 3550, 3482, 3104, 1644, 1630, 1579, 1497, 1342, 1005, 759 cm<sup>-1</sup>. <sup>1</sup>H-NMR (500 MHz DMSO-d<sub>6</sub>)  $\delta$  9.12 (d, 1H, J=6.0 Hz); 7.60-7.53 (m, 5H); 7.52-7.49m, 1H); 7.37 (d, 1H, J=9.0 Hz); 6.98-6.96(m, 1H); 5.60 (s, 2H) ppm. <sup>13</sup>C-NMR (500 MHz DMSO-d<sub>6</sub>)  $\delta$  183.11; 159.6; 148.54; 141.56; 131; 130.3; 129.3; 127.98; 115; 113.78; 108.24 ppm. Calcd forC<sub>14</sub>H<sub>11</sub>N<sub>3</sub>O : C, 70.87; H, 4.67; N, 17.71; Found C, 70.55; H, 4.36; N, 17.58; MS, (CI) *m/z* 238 (M+1).

2-Amino-3-(methylsulphanyl)imidazo[1,2-a]pyridine (2e). Following method A, the reaction of 4c (0.3 g, 1 mmol) was refluxed for 20 h to give 0.12 g (67%) of 2e. Method B afforded 2e in a 55% yield (the reaction mixture was stirred for 6 h at room temperature) Mp 110-112 °C (dec) (yellow powder, EtOAc). IR (KBr) 3290, 2894, 1642, 1497, 1025, 754 cm<sup>-1</sup>. <sup>1</sup>H-NMR (300 MHz, CDCl<sub>3</sub>)  $\delta$  8.17 (d, 1H, J=5.8 Hz); 7.35-7.25 (m, 1H); 7.17-7.14 (m, 1H); 6.84-6.79 (m, 1H); 4.4 (bs, 2H); 2.14 (s, 3H) ppm; MS (CI) *m/z* 178 (M+1).

### Acknowledgements

This research was supported by a CDTI program (Plan concertado 96/0036) and the Spanish PROFARMA program (Ministerio de Industria y Ministerio de Sanidad). J.A.V. thanks Lilly S. A. for a fellowship.

# References

[1] Delong D C. In *Microbiology*, Leive L, Schlessinger D. Eds., American Society of Microbiology, Washington D. C., **1984**; p 431.

[2] Miller F, Monto A, Delong D, Exelby A, Bryan E, Srivastava S. Antimicrob. Agents Chemother. 1985, 27: 102.

[3] Podergajs S, Stanovnik B, Tisler, M. Synth. Commun. 1983, 2, 63.

[4] Kauner C. B, Pandit V. K. Heterocycles, 1978, 9, 757

[5] Abignente E, Caprariis P, Fattorusso E, Mayol L. J. Heterocyclic Chem. 1989, 26, 1875

[6] Potts K. T, Kanamasa S. J. Org. Chem. 1979, 44, 3803

[7] Magtti C. V, Villani F. J. J. Heterocyclic Chem. 1978, 15, 1021

[8] For reviews on microwave in organic synthesis, see: Giguere R. J. Organic Synthesis, Theory and Applications 1989, 1, 103 and references cited therein.

[9] Mingos M. P, Bghrust D. R. Chem. Soc. Rev. 1991, 20, 1.

[10] Bram G, Loupy A, Vilemin D. In Solids Supports and Catalysts in Organic Synthesis, Smith K. Ed., Ellis Horwood, New York, 1992; p 302.

[11] Caddick S. Tetrahedron 1995, 51, 10403.

[12] Langa F, de la Cruz P, de la Hoz A, Diaz-Ortiz A, Diez-Barra E. Contemporary Organic Synthesis 1997, 373

[13] For highlights on microwaves from the First World Congress on Microwave Processing, see Dagani D.

Chem. Eng. News, February 10, 1997, 26

[14] For recent papers, see Varma SV, Dahiya, R. Synlett 1997, 1245 and references cited therein.

[15] Boruah A, Baruah B, Prajapati D, Sandhu J. S. Synlett 1997; 1250

[16] Varma RS, Dahiya R, Saini RK. Tetrahedron Lett. 1997, 38, 8819.

[17] Jaisinghani HG, Khadilkar BM. Tetrahedron Lett. 1997; 38, 6875.

[18] Benhaliliba H, Derdour A, Bazureau J.-P, Texier-Boullet F, Hamelin J. Tetrahedron Lett. 1998, 39, 541.

[19] Cotterill IC, Usyatinsky AY, Arnold JM, Clark DS, Dordick JS, Michels PC, Khmelnitsky YL. Tetrahedron Lett. 1998, 39, 1117.

[20] For previous reported works using microwaves, see: Alajarin R, Vaquero J. J, García Navio J. L, Alvarez-Builla J. L. *Synlett.* **1992**, 3677 and references cited therein.

[21] Alajarin R, Jordán P, Alvarez-Builla J. L. Synthesis 1995, 389

[22] Molina A, Vaquero J. J, Garcia Navio J. L, Alvarez-Builla J. Tetrahedron Lett. 1993, 34,

2673.

[23] Vega J. A, Cueto S, Ramos A, Vaquero J. J, Garcia Navio J. L, Alvarez-Builla J, Ezquerra J. Tetrahedron Lett. 1996, 37, 6413.

[24] For pionering works using focused microwaves, see: Commarmont, R, Didenot R, Gardais J. F. 1986, Rhône-Poulenc Prolabo Patent 48/03496 and references 25, 26.

[25] Loupy A, Pigeon P, Ramdani M, Jacquault P. J. Chem. Res. (S) 1993, 36.

[26] Loupy A, Le Ngoc T. Synth. Commun. 1993, 23, 2571.

[27] For recent papers, see: Loupy A, Monteux D, Petit A, Aizpurua J. M, Dominguez E, Palomo C. Tetrahedron Lett. 1996, 37,

8177 and referencescited therein.

[28] Parker M.-C, Besson T, Lamare S, Legoy M.-D. Tetrahedron Lett. 1996, 37, 8383.

[29] Gillard A.-C, Fabis F, Jolivet-Fouchet S, Rault S. Tetrahedron Lett. 1997, 38, 2271.

[30] Oussaïd A, Thach L. N, Loupy A. Tetrahedron Lett. 1997, 38, 2451