) Pergamon

Tetrahedron Vol. 50, No. 33, pp. 10037-10046, 1994 Elsevier Science Ltd Printed in Great Britain 0040-4020/94 \$7.00+0.00

0040-4020(94)00581-8

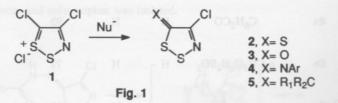
# 4,5-Dichloro-1,2,3-dithiazolium Chloride (Appel's Salt): Reactions with N-nucleophiles.

#### Ana M. Cuadro<sup>a</sup> and Julio Alvarez-Builla<sup>b\*</sup>

<sup>a</sup>Department of Chemistry, Imperial College of Science, Technology and Medicine, London SW7 2AY, England. <sup>b</sup>Departamento de Química Orgánica, Universidad de Alcalá. 28871 Alcalá de Henares. Madrid. Spain.

Abstract: Different N-nucleophiles have been reacted with 4,5-dichloro-1,2,3-dithiazolium chloride (Appel's Salt), producing imines containing the 1,2,3-dithiazole ring.

Appel's Salt 1 is the most studied derivative of the 1,2,3-dithiazolium system, due to its ready preparation from chloroacetonitrile and disulfur dichloride.<sup>1</sup> Early chemistry was devoted to the reactions with arylamines, phenol and active methylene compounds, always giving nucleophilic substitutions on the chlorine of the 5-position, and yielding compounds 2-5.<sup>1</sup> The chemistry has been recently reviewed, in relation to the field of heterocycles with polysulfur-nitrogen bonds,<sup>2</sup> describing useful conversions of compounds 5 into benzothiophene derivatives, and 4 into benzothiazole and benzoxazole derivatives or alternatively into cyanoimidoyl chlorides.<sup>3</sup> More recently, a method using 1 to produce esters under mild conditions has been described.<sup>4</sup>



In the present paper we have studied the reactions of Appel's salt with hydrazine derivatives and amino heterocycles (shown in Fig. 1), in order to open routes to new heterocyclic systems.

In the course of the investigation into the reaction of 1 with hydrazines using the reported conditions<sup>2</sup>, it was found that the use of base (triethylamine, Hunig's base, pyridine or lutidine), even when the addition of hydrazines (6a, b, and c) was carried out at low temperature, produced a complex reaction mixture, from which the only product characterized was the thione 2. Nothing is known about the

mechanism, but the extra sulfur must come from another molecule of starting material.<sup>5</sup> The formation of the thione 2 seems to take place, in the presence of the hydrazine and a base such as pyridine, when the reaction of the nucleophile with 1 is slow. The attack of the base at the sulfur atom then becomes a competing reaction resulting in the formation of 2. Conversely, with more reactive nucleophiles such as aniline the thione 2 is not observed, unless the aniline contains electron withdrawing substituents.

After the initial observations, we concluded that the optimum conditions to avoid thione formation were when the reaction of 1 was carried out without base, at room temperature under nitrogen, in DCM or THF, and with slow addition of hydrazines 6 (a-c). Thus, derivatives 7 were obtained in good yield as salts. However, experiments with benzoylhydrazine, p-toluenesulfonylhydrazide and N-aminopthalimide led to neutral derivatives 8(a-c)(Table1).

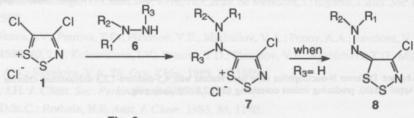


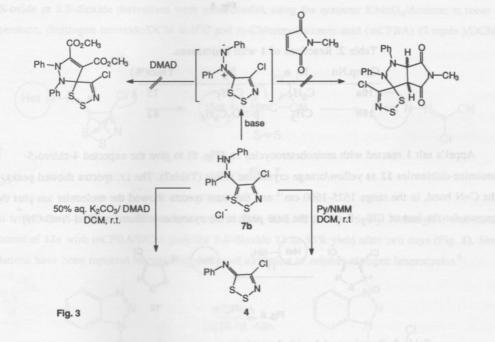
Fig. 2

Table 1. Reactions of 1 with hydrazines.

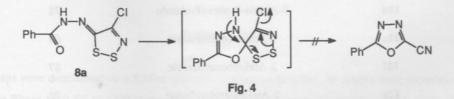
Comp. No	R <sub>1</sub>	R <sub>2</sub>	R <sub>3</sub>	Yield (%)
7a	C <sub>6</sub> H <sub>5</sub>	C <sub>6</sub> H <sub>5</sub>	Hible	40
7b	C <sub>6</sub> H <sub>5</sub>	H	C <sub>6</sub> H <sub>5</sub>	49 <sup>a</sup>
7c	C <sub>6</sub> H <sub>5</sub>	Н	COCH <sub>3</sub>	
8a	C <sub>6</sub> H <sub>5</sub> CO	н	H	93
8b	p-CH <sub>3</sub> C <sub>6</sub> H <sub>4</sub> SO <sub>2</sub>	H	Н	78
8c 1			H	80

<sup>a</sup>product isolated as hydrochloride.

ubilous<sup>2</sup>, it was found that the use of base (triethylamine, Hunig's base, pyridine or lutidine), even when addition of hydrazines (6a, b, and c) was carried out at low temperature, produced a complex reaction true, from which the only product characterized was the filtione 2. Nothing is known about the Derivatives 7 (a-c) were light sensitive, and gradually decomposed by loss of hydrogen chloride. As they seemed promising intermediates for a cycloaddition process we tested 7b under suitable conditions, in the presence of dipolarophiles. Attempts were made hoping that any initially formed N-ylide would react with dimethyl acetylenedicarboxylate (DMAD) or N-methylmaleimide (NMM). However, decomposition was observed, with the imine 4 being the only identifiable product isolated (Fig. 3).



We tried further reactions with the stable derivative 8a, hoping that it would undergo transformations giving 2-cyano-5-phenyl-[1,3,4]oxadiazole (Fig. 4), via the intermediate spirocompound, by loss of S<sub>2</sub> and hydrochloric acid.<sup>2</sup> The expected compound was not obtained when it was refluxed in xylene for 30 min, and only sulphur was isolated.



The reaction with other nucleophiles such as hydrazones 9 gave the corresponding derivatives 10 in good yield (Table 2) without the need for added base.

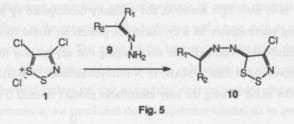
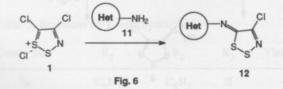


Table 2. Reactions of 1 with hydrazones.

Comp.No	R <sub>1</sub>	R <sub>2</sub>	Yield(%)	
10a	C <sub>6</sub> H <sub>5</sub>	C <sub>6</sub> H <sub>5</sub>		
10b CH <sub>3</sub> p-NO <sub>2</sub>		p-NO <sub>2</sub> C <sub>6</sub> H <sub>4</sub>	82	

Appel's salt 1 reacted with aminoheterocycles 11 (Fig. 6) to give the expected 4-chloro-5heteroimine-dithiazoles 12 as yellow/orange crystalline solids (Table3). The i.r. spectra showed peaks, due to the C=N bond, in the range 1625-1600 cm<sup>-1</sup> and the mass spectra showed the molecular ion plus the fragments for the loss of ClS<sub>2</sub>. For 12d, the base peak is the cyanoisonitrilium ion [Het-N=C-CN]<sup>+</sup>.

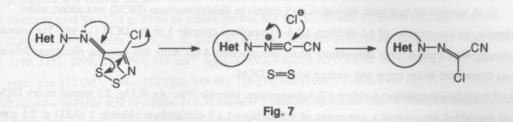


080	Comp.	Aminoheterocycle	Yield (%)
pineompoun i refluxed in	12a	3-Aminopyrazole	67
	12b	5-Amino-3,4-diphenyl-1-p-tolylpyrazole	85
	12c	2-Amino-[1,3,4]thiadiazole	70
	12d	3-Amino-2-phenylindazole	78
	12e	1-Aminobenzotriazole	69
	12f	2-Aminobenzotriazole	87
*	12g	2-Aminobenzimidazole	72
	12h	2-Aminobenzothiazole	49


Table 3. Reactions of 1 with Aminoheterocycles.

Compounds 8c and 12e were thermally stable, resisting prolonged reflux in solvents such as xylene or DMF. They were also relatively stable when heated at 200°C or 250°C for 5 minutes without solvent. When 8c and 12e were pyrolysed at 550°C/1.2 mbar, starting material (80 and 70%) was recovered, with no sign of the expected chloroimine<sup>2</sup> (Fig.7).

Oxidation of heterocyclic imines 8c and 12e were investigated, and attempts to convert 8c into the S-oxide or S,S-dioxide derivatives were unsuccessful, using the systems:  $KMnO_4/Acetone$  at room temperature; dinitrogen tetroxide/DCM at 0°C and m-Chloroperbenzoic acid (mCPBA) (2 equiv.)/DCM at



room temperature. In all cases 8c was recovered in 62%, 80%, 82% respectively. Although it was slow, treatment of 12e with mCPBA/DCM gave the S,S-dioxide 13 in 55% yield after two days (Fig. 8). Similar oxidations have been reported in previous studies of oxidation of sulphur-nitrogen heterocycles.<sup>6</sup>



In summary, the reaction of Appel's salt with either hydrazine derivatives or aminoheterocycles produced imines as described for arylamines. Development of processes for conversion of 7, 8, 10, and 12 into heterocyclic systems is underway.

## EXPERIMENTAL

Mps were determined on a Köfler apparatus and are uncorrected. IR spectra were recorded either on Perkin-Elmer 1710 FT or 1310 instruments. <sup>1</sup>H NMR spectra were recorded on a JEOL GSX 270 (270 MHz), a Bruker WM250 (250MHz), or a Varian Unity 300 (300 MHz) spectrometers. <sup>13</sup>CNMR spectra were recorded on a Bruker WM250 (62.9 MHz) and a Varian Unity 300 (75.429 MHz). Low resolution mass spectra was recorded on a VG Micromass 7070B instrument or a Hewlett-Packard 5988A, in the electron impact mode at 70 eV, using a direct insertion probe. High resolution EI and FAB mass spectra were recorded on a VG Analytical ZAB-E instrument. Column chromatography was on silica gel (60 Merck, 230-400 mesh). Light petroleum refers to the fraction b.p. 40-60°C. Satisfactory microanalyses were obtained for all new compounds described, within 0.4% error. The starting heterocyclic precursors were obtained using previously described methods.<sup>1, 2, 7-9</sup>

Reaction of 4,5-dichloro-1,2,3-dithiazolium chloride with hydrazines. General procedure for the preparation of derivatives 7 and 8.

A solution of hydrazine derivative 6 (5 mmol) in dichloromethane (DCM) was added, under nitrogen, to a suspension of 4,5-dichloro-1,2,3-dithiazolium chloride 1 in dry DCM (15 ml). The reaction mixture was stirred at room temperature under nitrogen over 4-6h. After this time the precipitate formed was filtered off under argon and washed with dry DCM.

5-(*N*,*N*-diphenylhydrazine)-4-chloro-1,2,3-dithiazolium chloride (7a). 6a (0.55g, 2.5 mmol) in dry DCM (2 ml) was added dropwise to a suspension of 4,5-dichloro-1,2,3-dithiazolium chloride 1 (0.521 g, 2.5 mmol) in dry DCM (10 ml) under nitrogen. The mixture was stirred at room temperature for 6 h. Then, the resulting precipitate was filtered under argon and washed with dry DCM (2x15 ml) to give 7a (0.356g, 40%) as a dark blue solid, mp 110°C. (Found: C, 47.34; H, 3.49; N, 12.01.  $C_{14}H_{11}Cl_2N_3S_2$  requires: C, 47.19; H, 3.11; N, 11.79%). IR(KBr) 2864, 2588, 1600, 1558, 1516, 1493, 1194, 1113, 1090, 1031,744 cm<sup>-1</sup>.  $\delta_H$ (250 MHz, DMSO) 7.6-6.9 (10H, m, ArH); 4.6 (1H, bs,) ppm. z/m 319(M<sup>+</sup>- HCl, 32%), 220 (10), 169 (57), 149 (42), 84 (29), 77 (18), 38 (33), 36 (100).

5-(*N*,*N*'-*Diphenylhydrazine*)-4-chloro-1,2,3-dithiazolium chloride (7b). Following the above procedure N,N'-diphenylhydrazine **6b** (0.92 g, 5 mmol) was added to a suspension of 1 (1.042 g, 5 mmol) in dry DCM (15 ml) under nitrogen atmosphere and the mixture stirred for 6 h, after which the precipitate was filtered off, washed with DCM (2x20 ml) and dried to afford 7b (0.967 g, 49%) as green prisms, mp 112-114°C. (Found: C, 43.13; H, 2.72; N, 11.17.  $C_{14}H_{11}Cl_2N_3S_2$ .HCl requires: C, 42.81; H, 3.07; N, 10.69%). IR(KBr) 3418, 2855, 1586, 1544, 1485, 1454, 1340, 1201, 775 cm<sup>-1</sup>. δ<sub>H</sub>(250 MHz, DMSO) 7.9-7.2 (10H, m, ArH); 6,2 (1H, bs) ppm. δ<sub>C</sub>(62.9 MHz; DMSO) 154.4, 147.9, 136.8, 130.3, 129.7, 127.7, 127.5, 125.9, 123.6, 123.2, 120.1, 119.1 ppm. z/m 319(M<sup>+</sup>-2HCl, 1%), 272 (2), 228 (16), 184 (24), 167 (14), 126 (16), 103 (10), 93 (14), 77 (53), 64 (100), 38 (23), 36 (72). m/z (FAB, MNBA matrix) 356 (M<sup>+</sup>-Cl, 0.5%), 320 (6), 229 (55), 185 (100), 77 (56).

5-[N-A cetyl-N'-phenylhydrazine)-4-chloro-1,2,3-dithiazolium chloride (7c). Following the above procedure, 1-phenyl-2-acetylhydrazine 6c (0.375 g, 2.5 mmol) in dry DCM (2 ml) was added to 1 (0.521 g, 2.5 mmol) in dry DCM (10 ml) and the mixture was stirred at room temperature for 1 h under nitrogen, to give 7c (0.563 g, 70%) as a pale green solid, mp 111°C. (Found: C, 37.97; H, 3.06; N, 13.48.  $C_{10}H_9Cl_2N_3OS_2$  requires: C, 37.27; H, 2.81; N, 13.48%). IR(KBr) 3477, 3413, 1699, 1639, 1619, 1495,

10042

Benzoic acid (4-chloro-[1,2,3]dithiazol-5-ylidene)-hydrazide (8a). A solution of benzoylhydrazine (0.680 g, 5 mmol) in dry DCM was added dropwise to a stirred suspension of 4,5-dichloro-1,2,3-dithiazolium chloride 1(1.042 g, 5 mmol) in DCM (15 ml). After stirring at room temperature for 8 h, the resulting precipitate was filtered off and washed with DCM (3x15 ml), then dried in vacuo. Recrystallisation (acetone) gave 8a (1.25 g, 93%) as yellow prisms, mp 145°C. (Found: C, 39.79; H, 2.22; N, 15.46.  $C_9H_6ClN_3OS_2$  requires: C, 39.75; H, 2.02; N, 15.43%). IR(KBr) 3142, 2956, 1641, 1556, 1302, 1290, 1199, 1131, 1077, 859, 794, 717 cm<sup>-1</sup>.  $\delta_H$ (250 MHz, Cl<sub>3</sub>CD) 7.7-7.5 (5H, m, ArH); 8.2 (1H, bs, NH) ppm; z/m 271 (M<sup>+</sup>, 19%), 172 (32), 145 (8), 118 (7), 105 (100), 77 (60), 64 (17).

Toluene-4-sulfonic acid (4-Chloro-[1,2,3]dithiazol-5-ylidene)-hydrazide (8b). 4-toluenesulfonylhydrazide (0.46 g, 2.5 mmol) was added to a suspension of 4,5-dichloro-[1,2,3]dithiazolium chloride 1 (0.52 g, 2.5 mmol) in dry THF (8 ml). The reaction mixture was stirred at room temperature for 4 h. The solvent was removed *in vacuo* and the residue washed with DCM (20 ml) followed by chromatography of the residue. Eluting with DCM gave **8b** (0.62 g, 78%) as a yellow solid, mp 159-160°C. (Found: C, 33.63; H, 2.30; N, 12.85. C<sub>9</sub>H<sub>8</sub>ClN<sub>3</sub>O<sub>2</sub>S<sub>3</sub> requires: C, 33.59; H, 2.50; N, 13.05%). IR(KBr) 3414, 3134, 1593, 1556, 1371, 1332, 1202, 1165, 1087, 985, 891, 819, 805, 741 cm<sup>-1</sup>.  $\delta_{\rm H}$ (270 MHz, Cl<sub>3</sub>CD) 7.90 (2H, d, J 7Hz, ArH); 7.35 (2H, d, J 7Hz, ArH); 2.45 (3H, s, ArMe) ppm. z/m 321(M<sup>+</sup>, 0.5%) 246 (76), 139 (13), 123 (90), 91 (100).

2-(4-chloro-[1,2,3]dithiazol-5-ylideneamino)-isoindole-1,3-dione (8c). N-Aminopthalimide (0.81 g, 5 mmol) was added in portions to a stirred suspension of 4,5-dichloro-1,2,3-dithiazolium chloride 1 (1.042 g, 5 mmol) in dry DCM (15 ml). After stirring at room temperature for 4 h under nitrogen, the resulting precipitate was filtered and washed with dry DCM (3x5 ml). Recrystallization from DMF-MeOH gave 8c (1.19 g, 80%) as yellow prisms, mp 275-276°C. (Found: C, 40.31; H, 1.30; N, 14.13.  $C_{10}H_4CIN_3S_2O_2$  requires: C, 40.31; H, 1.35; N, 14.11%); IR(KBr) 1788, 1704, 1366, 1351, 1399, 1199, 1106, 1081, 892, 705 cm<sup>-1</sup>.  $\delta_H$ (250 MHz; DMSO) 7.90-7.84 (4H, m, ArH);  $\delta_C$  (62.9 MHz, DMSO) 166.0, 162.1, 142.7, 134.9, 130.4, 123.7 ppm. z/m 297 (M<sup>+</sup>, 58%), 262 (13), 198 (100), 104 (35), 90 (13), 76 (39). Reaction of 4,5-dichloro1,2,3-dithiazolium chloride with hydrazones.

*N-Benzhydrylidene-N'-(4-chloro-[1,2,3]dithiazol-5-ylidene)-hydrazine* (10a). 4,5-dichloro-1,2,3-dithiazolium chloride 1 (1.042 g, 5 mmol) was added to a solution of benzophenonehydrazone 9a (0.981 g, 5 mmol) in dry THF (300 ml) under nitrogen. The solution was stirred at room temperature for 3h, then THF was removed under reduced pressure to afford a red oil, which was purified by chromatography (DCM as eluent) to give 10a (1.230 g, 75%) as a red oil (Found: C, 54.38; H, 2.93; N, 12.47.  $C_{15}H_{10}ClN_3S_2$ 

requires: C, 54.29; H, 3.03; N, 12.66%). IR(film) 3430, 3058, 1586, 1558, 1444, 1323, 1205, 891, 785, 695 cm<sup>-1</sup>.  $\delta_{\rm H}(270 \text{ MHz}, \text{Cl}_3\text{CD})$  7.80-7.35 (10H, m, ArH) ppm. z/m 331 (M<sup>+</sup>, 0.5%) 182 (39), 153 (38), 125 (19), 105 (74), 93 (22), 77 (40), 64 (100).

N-(4-chloro-[1,2,3]dithiazol-5-ylidene-N'-[1-(4-nitrophenyl)-ethylidene]hydrazine (10b). A solution of 4nitroacetophenonehydrazone 9b (0.89 g, 5 mmol) in THF (5 ml), was added to a suspension of 1 (1.042 g,5 mmol) in dry THF (10 ml). After stirring at room temperature for 1h, the THF was removed in vacuo.The residue was triturated with ether (3x5 ml) and the resulting precipitate filtered. Recrystallisation inacetone gave 10b (0.32 g, 82%) as orange crystals, mp 147°C. (Found: C, 38.25; H, 2.17; N, 18.09. $<math>C_{10}H_7CIN_4O_2S_2$  requires: C, 38.15; H, 2.24; N, 17.88%). IR(KBr) 3414, 1578, 1510, 1487, 1338, 1302, 1202, 891, 855, 787, 730 cm<sup>-1</sup>.  $\delta_H(270 \text{ MHz}, Cl_3CD)$  8.30 (2H, d, J 8Hz, ArH); 8.13 (2H, d, ArH); 2.6 (s, 3H, Me) ppm. z/m 314 (M<sup>+</sup>, 76%), 284 (13), 215 (15), 163 (36), 149 (23), 117 (100), 76 (47).

Reaction of 4,5-dichloro-1,2,3-dithiazolium chloride with heterocyclic amines.

(4-chloro-[1,2,3]dithiazol-5-ylidene)-(1H-pyrazol-3-yl)-amine (12a). A solution of 3-aminopyrazole 11a (0.207 g, 2.5 mmol) in DCM (1 ml) was added to a stirred suspension of 4,5-dichloro-1,2,3-dithiazolium chloride (0.521 g, 2.5 mmol) in dry DCM (7 ml). After stirring at room temperature for 5 h the DCM was removed and the residue purified by column chromatography (DCM, as eluent) to give 12a (0.365 g, 67%) as a yellow solid, mp 179.5-180°C. (Found: C, 27.22; H, 1.51; N, 25.37.  $C_5H_3CIN_4S_2$  requires: C, 27.46; H, 1.38; N, 25.62%). IR(KBr) 3225, 1541, 1351, 1161, 877, 763 cm<sup>-1</sup>.  $\delta_H$ (300 MHz, DMSO) 13.21 (1H, bs NH); 7.90 (1H, s); 6.48 (1H, s) ppm.  $\delta_C$ (75 MHz, DMSO) 154.4, 153.5, 147.6, 131.2, 101.9 ppm. z/m 218 (M<sup>+</sup>, 30%), 83 (44), 157 (29), 119 (16), 93 (21), 70 (28), 64 (100).

(4-chloro-[1,2,3]dithiazol-5-yliden)-(4,5-diphenyl-2-p-tolyl-2H-pyrazol-3-yl)-amine (12b). 5-amino-3,4diphenyl-1-p-tolyl-pyrazole<sup>7</sup> 11b (0.405 g, 1.25 mmol) and 1 (0.260 g, 1.5 mmol) were stirred at roomtemperature in dry DCM (4 ml) for 2 h. Removal of the DCM in vacuo, followed by chromatography ofthe resulting residue (DCM as eluent) gave 12b (0.489 g, 85%) as a yellow-orange crystalline solid, mp $158°C. (Found: C, 62.85; H, 3.56; N, 11.98. <math>C_{24}H_{17}ClN_4S_2$  requires: C, 62.53; H, 3.71; N, 12.15%).

IR(KBr) 3420, 3061, 2920, 1577, 1512, 1368, 1167, 871, 778, 734, 700 cm<sup>-1</sup>.  $\delta_{\rm H}(250$  MHz, Cl<sub>3</sub>CD) 7.75 (1H, d, J 8Hz ArH); 7.55-7.48 (2H, m, ArH); 7.35-7.20 (10H, m, ArH); 2.40 (3H, s, Me) ppm.  $\delta_{\rm C}(62.9$  MHz, Cl<sub>3</sub>CD) 159.5, 150.0, 148.0, 144.7, 136.9, 136.8, 133.0, 132.4, 129.3, 129.2, 128.9, 128.5, 128.2, 127.9, 127.3, 123.4, 110.2, 21.06 ppm. z/m 460 (M<sup>+</sup>, 100%), 427 (15), 367 (92), 361 (74), 334 (19), 325 (45), 149 (11), 91(29), 89 (38), 77 (18).

(4-chloro-[1,2,3]dithiazol-5-ylidene)-([1,3,4]thiadiazol-2-yl)-amine (12c). 2-Amino-[1,3,4-]hiadiazole 11c (0.252 g, 2.5 mmol) was added to a suspension of 1 (0.521 g, 2.5 mmol) in dry DCM (7 ml). After stirring at room temperature for 4 h the residue was isolated and purified by column chromatography (DCM, 100%) to give 12c (0.38 g, 70%) as a yellow solid, mp 234-235°C. (Found: C, 20.41; H, 0.70; N, 23.80; C<sub>4</sub>HClN<sub>4</sub>S<sub>3</sub> requires: C, 20.22; H, 0.42; N, 23.59%). IR(KEr) 3416, 1509, 1469, 1402, 1168, 902

(4-chloro-[1,2,3]dithiazol-5-ylidene)-(2-phenyl-2H-indazol-3-yl)-amine (12d). A solution of 3-amino-2-phenylindazole<sup>8</sup> 11d (0.172 g, 0.82 mmol) was added to a suspension of 4,5-dichloro-1,2,3-dithiazolium chloride (0.170 g, 0.82 mmol) in dry DCM (3 ml). After stirring at room temperature for 2 h, the solution was concentrated under reduced pressure, and the residual oil was treated with DCM-light petroleum (1:1) giving a yellow solid which was purified by column chromatography to give 12d (0.220 g, 78%), mp 136-138°C. (Found: C, 52.62, H, 2.48; N, 15.74. C<sub>15</sub>H<sub>9</sub>ClN<sub>4</sub>S<sub>2</sub> requires: C, 52.24; H, 2.63; N, 16.24%).

IR(KBr) 3022, 2917, 1626, 1606, 1593, 1472, 1334, 767, 694 cm<sup>-1</sup>.  $\delta_{\rm H}$ (250 MHz, DMSO) 9.04 (1H, d, J 7Hz ArH); 8.24 (1H, t, ArH); 8.14 (1H, d, ArH); 8.04 (1H, t, ArH); 7.92-7.76 (5H, m, ArH) ppm. z/m 245 (M<sup>+</sup> -ClS<sub>2</sub>, 100%), 219 (2), 102 (7), 91(2), 77 (11).

Benzotriazol-1-yl-(4-chloro-[1,2,3]dithiazol-5-ylidene)-amine (12e). A solution of 1-aminobenzotriazole<sup>9</sup> 11e (0.67 g, 5 mmol) in THF (15 ml), was added to a suspension of 1 (1.042 g, 5 mmol) in dry DCM (15 ml) and the mixture was stirred at room temperature for 6 h. Filtration gave a solid which was purified by column chromatography (DCM as eluent) and then recrystallized from DMF-MeOH to give 12e (0.92g, 69%) as yellow prisms mp 244-245°C. (Found: C, 35.52; H, 1.30; N, 25.74.  $C_8H_4ClN_5S_2$  requires: C, 35.62; H, 1.49; N, 25.96%); IR(KBr) 3257, 2520, 1624, 1612, 1531, 1495, 1448, 1242, 1191, 1154, 907, 890, 769, 743 cm<sup>-1</sup>. δ<sub>H</sub>(250 MHz, DMSO) 8.20 (1H, d, J 8 Hz); 7.95 (1H, d); 7.75 (1H, t); 7.63 (1H, t) ppm. δ<sub>C</sub>(62.9 MHz, DMSO) 154.4, 144.5, 144.4, 129.3, 128.9, 126.1, 119.8, 110.8 ppm. m/z 269 (M<sup>+</sup>, 27%), 178 (79), 134 (60), 105 (69), 77 (100).

Benzotriazol-2-yl-(4-chloro-[1,2,3]dithiazol-5-ylidene)-amine (12f). Following the above procedure, 2aminobenzotriazole<sup>9</sup> 11f (0.134 g, 1 mmol) was stirred with 1 (0.208 g, 1 mmol) in DCM (6 ml) at room temperature for 2 h. Work-up of the mixture gave 12f (0.23 g, 87%) as a yellow crystalline solid mp 287°C. (Found: C, 35.76; H, 1.38; N, 25.73.  $C_8H_4ClN_5S_2$  requires: C, 35.62; H, 1.49; N, 25.96%). IR(KBr) 1516, 1489, 1485, 1437, 1402, 1269, 1237, 1223, 1184, 897, 801, 737 cm<sup>-1</sup>. δ<sub>H</sub>(250 MHz, DMSO) 8.10-7.90 (2H, m); 7.65-7.55 (2H, m) ppm. z/m 269 (M<sup>+</sup>, 100%), 234 (87), 160 (22), 102 (26), 90 (23).

*Benzimidazol-2-yl-(4-chloro-[1,2,3]dithiazol-5-ylidene)-amine* (12g). Following the above procedure, 2aminobenzimidazole 11g (0.332 g, 2.5 mmol) was stirred with 1 (0.521 g , 2.5 mmol) in dry DCM (7 ml) at room temperature for 4 h. Removal of the DCM followed by chromatography of the resulting residue (100% DCM) gave 12g (0.487 g, 72%) as an orange-yellow crystalline solid, mp 230°C. (Found: C, 39.98; H, 1.98; N, 20.59. C<sub>9</sub>H<sub>5</sub>ClN<sub>4</sub>S<sub>2</sub> requires: C, 40.22; H, 1.87; N, 20.84%). IR(KBr) 3404, 1529, 1483, 1438, 1416, 1167, 884, 800, 742 cm<sup>-1</sup>. δ<sub>H</sub>(300 MHz, DMSO) 12.9 (s, 1H -NH); 7.67 (1H, d J 7Hz); 7.45 (1H, d); 7.29-7.22 (2H, m) ppm. z/m 268(M<sup>+</sup>, 40%), 233 (M<sup>+</sup>-Cl, 100), 201 (7), 175 (17), 169 (10), 143 (31), 116 (10), 90 (13). *Benzothiazol-2-yl-(4-chloro-[1,2,3]dithiazol-5-ylidene)-amine* (12h) . 2-aminobenzothiazole 11h (0.375 g, 2.5 mmol) was added in portions to a stirred suspension of 4,5,-dichloro-[1,2,3]dithiazolium chloride 1 (0.521 g, 2.5 mmol) in dry DCM (7 ml). After stirring at room temperature for 4 h, DCM was removed in vacuo . The residue was purified by column chromatography (DCM/petroleum ether) to give 12h (0.35 g, 49%) as an orange solid, mp 153-154°C. (Found: C, 37.50; H, 1.66; N, 14.82. C<sub>9</sub>H<sub>4</sub>ClN<sub>3</sub>S<sub>3</sub> requires: C, 37.82; H, 1.41; N, 14.70%). IR(KBr) 3413, 1507, 1480, 1446, 1418, 1311, 1250, 1159, 924, 755 cm<sup>-1</sup>.  $\delta_{\rm H}$ (300 MHz, DMSO) 8.69 (1H, d, J 7.8 Hz); 7.92 (1H, d); 7.53 (1H, t, J 7.5 Hz); 7.42 (1H, t) ppm.  $\delta_{\rm C}$ (75 MHz, DMSO) 168.9, 163.2, 148.8, 147.7, 134.6, 126.9, 125.3, 122.6, 121.6 ppm. z/m 285 (M<sup>+</sup>, 38%), 250 (M<sup>+</sup>-Cl, 100), 192 (12), 186 (5), 160 (62), 134 (18), 108 (38).

Reaction of 12e with m-Chloroperbenzoic acid (mCPBA)

Benzotriazol 1-yl-(4-chloro-2,2-dioxo-[1,2,3]dithiazol-5-ylidene-amine (13). 12e (151 mg, 0.56 mmol), mCPBA (168 mg, 0.82 mmol) and DCM (60 ml) were stirred at 0°C for 1 h, followed by stirring for a further 24 h at room temperature. A final portion of mCPBA (168 mg, 0.82mmol) was added and the reaction mixture stirred for another 24 h, until all the starting material had been consumed as observed by tlc. Purification by column chromatography (DCM as eluent) gave 13 (92 mg, 55%) as an orange-yellow solid, mp 171-2°C. (Found: C, 31.88; H, 1.23; N, 23.12.  $C_8H_4ClN_5O_2 S_2$  requires: C, 31.84; H, 1.43; N, 23.21%). IR(KBr) 1574, 1446, 1149, 1047, 879, 751 cm<sup>-1</sup>.  $\delta_H(270 \text{ MHz, Cl}_3\text{CD})$  8.12 (1H, d J 8Hz); 7.80 (1H,d); 7.65 (1H, t); 7.52 (1H, t) ppm. z/m 301(M<sup>+</sup>, 3%), 285 (M<sup>+</sup>-16, 23) , 269 (M<sup>+</sup>-32, 3), 174 (17), 155 (32), 146 (100), 136 (28), 108 (22), 93 (39), 76 (73).

## ACKNOWLEDGEMENTS

The authors wish to express sincere gratitude to Prof. C.W. Rees for his support and advice during the stay of A.M.C at the I.C. and to the Ministerio de Educación y Ciencia for providing a grant.

#### REFERENCES

- 1. Appel, R.; Janssen, H.; Siray, M.; Knoch, F. Chem. Ber. 1985, 118, 1632.
- 2. Rees, C.W. J. Heterocyclic Chem. 1992, 29, 583.
- 3. English, R. F.; Rees, C. W. Imperial College, unpublished work.
- 4. Folmer, J. J.; Weinreb, S. M. Tetrahedron Lett. 1993, 34, 2737.
- 5. Gray, M. A.; Rees, C. W. J. Chem. Soc. Perkin Trans.1. 1993, 3077.
- 6 Dunn, P.J.; Rees, C.W. J.Chem.Soc.Perkin Trans.1. 1989, 2485.
- 7. Smith, P.A.S.; Breen, G.J.W.; Hajek, M.K.; Awana, D.V.C. J.Org. Chem. 1970, 35, 2215.
- 8. Partridge, M; Stevens, M.F.G. J.Chem.Soc. 1964, 3663.
- 9. Campbell, C.D.; Rees, C. W. J. Chem. Soc. (C). 1969, 742.

(Received in UK 23 May 1994; revised 27 June 1994; accepted 1 July 1994)